UESA15J

Ultra fast Plastic Power Rectifiers

VOLTAGE: 600V CURRENT:15.0A



FEATURE

- Plastic package has Underwriters Laboratories Flammability Classification 94V-0
- Ideally suited for use in very high frequency switching power supplies, inverters and as free wheeling diodes
- Ultra fast recovery time for high efficiency
- Excellent high temperature switching
- Glass passivated junction
- · High voltage and high reliability
- High speed switching
- Low forward voltage

MECHANICAL DATA

Case: JEDEC TO-220 molded plastic body over

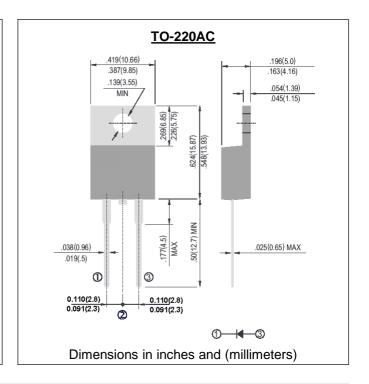
passivated chip

Terminals: Plated axial leads, solderable per

MIL-STD-750, Method 2026

Polarity: Color band denotes cathode end

Mounting Position: Any



MAXIMUM RATINGS AND ELECTRICAL CHARACTERISTICS

(single-phase, half-wave, 60HZ, resistive or inductive load rating at 25°C, unless otherwise stated)

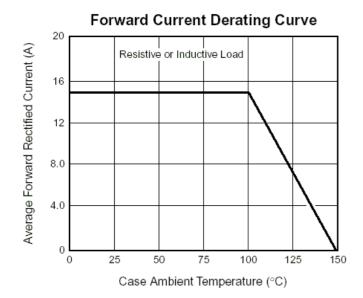
		UESA15J	units
	SYMBOL		
Maximum Recurrent Peak Reverse Voltage	Vrrm	600	V
Maximum RMS Voltage	Vrms	420	V
Maximum DC blocking Voltage	Vdc	600	V
Maximum Average Forward Rectified at Tc =100°C	If(av)	15.0	А
Peak Forward Surge Current 8.3ms single half sine-wave superimposed on rated load	Ifsm	200	А
Maximum Forward Voltage at rated Forward Current and 25°C	Vf	2.1	V
Maximum Reverse Recovery Time (Note 1)	Trr	30	nS
Typical thermal resistance junction to case	Rth(jc)	5.0	°C/W
Maximum DC Reverse Current Ta =25°C	lr	10.0	μΑ
at rated DC blocking voltage $Ta = 125^{\circ}C$	·	1.0	mA
Storage and Operating Temperature Range	Tstg, Tj	-65 to +175	°C

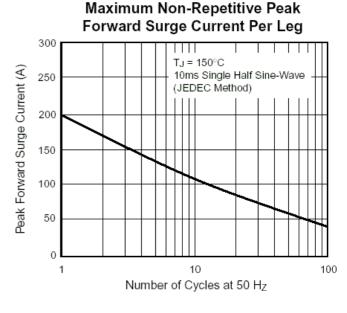
Note:

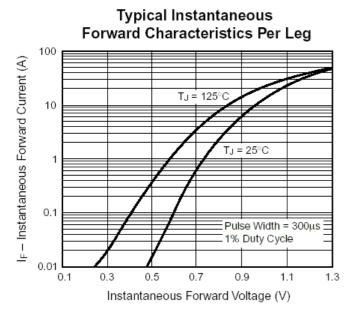
1. Reverse Recovery Condition If =0.5A, Ir =1.0A, Irr =0.25A

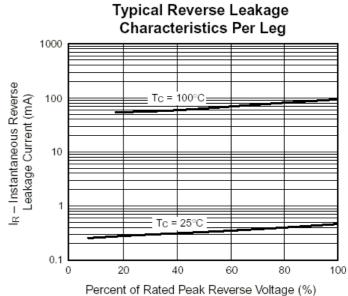
Rev.A2 www.gulfsemi.com

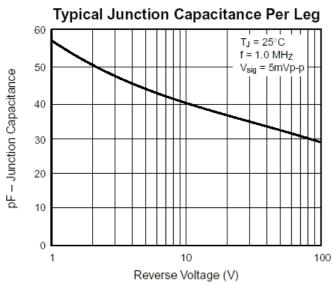
RATINGS AND CHARACTERISTIC CURVES UESA15J











Rev.A2 www.gulfsemi.com